

PROGRAM ON INFORMATION JUSTICE AND INTELLECTUAL PROPERTY

### THE USER RIGHTS DATABASE: MEASURING THE IMPACT OF COPYRIGHT BALANCE Sean Flynn and Michael Palmedo\*

Version 1.0 - Comments welcome

#### Abstract

International and domestic copyright law reform around the world is increasingly focused on how copyright user rights should be expanded to promote maximum creativity and access to knowledge in the digital age. These efforts are guided by a relatively rich theoretical literature. However, few empirical studies explore the social and economic impact of expanding user rights in the digital era. One reason for this gap has been the absence of a tool measuring the key independent variable – changes in copyright user rights over time and between countries. We developed such a tool, which we call the "User Rights Database." This paper describes the methodology used to create the Database and the results of empirical tests using it. We find that all of the countries in our study are trending toward more open copyright user rights over time, but the wealthy countries in our sample are about thirty years

<sup>\*</sup> Invaluable research assistance was provided by Amber Barreda, Summer Benson, Brooke Friedman, and numerous other PIJIP fellows. We owe an expression of extreme gratitude to the members of the Global Expert Network on Copyright User Rights who contributed substantial time and expertise to this project, including Beatriz Busaniche, Kimberlee Weatherall, Envinna S. Nwauhce, Allan Rocha de Souza, J. Carlos Lara, Hong Xue, Marcela Palacio-Puerta, Taina Pihlajarinne, Anette Alén-Savikko, Shamnad Basheer, Pankhuri Agarwal, Tatsuhiro Ueno, Ayuko Hashimoto, Heesob Nam, Marco Caspers, Miguel Morachimo, Teresa Nobre, Daniel Seng, David Tan, Zuzana Adamová, Caroline Ncube, Simon Schlauri, Maksym Naumko, Andriy Bichuk, Rami Olwan, Peter Jaszi, Nhan T.T. Dinh, Ahmed Abdel Latif, Lila Bailey, Denis Barbosa, Lionel Bentley, Michael Birnhack, Carolyn Botero, Ellen Broad, Robert Burrell, Michael Carroll, Alberto Cerda, Ronan Deazley, Niva Elkin, Sean Flynn, Christophe Geiger, Michael Geist, Daniel Gervais, Rebecca Giblin, Lucie Guibault, Gwen Hinze, Bernt Hugenholtz, Meredith Jacob, Ariel Katz, Dick Kawooya, Howard Knopf, Kaya Koeklue, Oliver Metzger, Pedro Mizukami, Caroline Ncube, Sylvie Nerisson, Pedro Paranagua, Pranesh Prakash, Henning Ruse-Khan, Matt Sag, Pam Samuelson, Martin Senftleben, Jennifer Urban, Stef van Gompel, Fred Von Lohmann, and Peter Yu. Funding to support this research and the Global Expert Network on Copyright User Rights has been provided by the International Development Research Centre, Open Society Foundations, Ford Foundation, and through an unrestricted gift to the American University Washington College of Law Program on Information Justice and Intellectual Property from Google, Inc. All of the opinions and findings presented in this report are those of the Authors and were not directed or influenced by any of our funders.

ahead of developing countries on this measure. We find evidence of benefits that more open copyright user rights generate, including the development of high technology industries and scholarly publication. We do not find evidence that opening user rights causes harm to revenue the of copyright intensive industries like publishing and entertainment. We have released all of the data gathered in this project to the public under an open license to enable its use by other researchers. Our empirical findings are relevant to several major arguments for or against expansions of copyright user rights that one hears frequently in reform debates.

#### TABLE OF CONTENTS

I.	INT	RODUCTION	3	
II.	UNT	ESTED HYPOTHESES ON THE IMPACT OF USER RIC	GHTS 4	
	A. In	NOVATION AND GROWTH IN THE TECHNOLOGY SECTOR	5	
	B. Cf	REATIVITY AND NEW WORKS	7	
III.	DEV	ELOPING THE USER RIGHTS DATABASE	8	
	A. M	APPING OPENNESS, FLEXIBILITY & GENERALITY	9	
	B. Over Time			
	C. Th	IROUGH AN EXPERT SURVEY	10	
IV.	RES	JLTS AND ANALYSIS		
	A. Te	RENDS IN USER RIGHTS REFORM	14	
	1.	The Development Gap		
	2.	The Digital Gap	15	
	B. Ti	HE IMPACT OF OPEN USER RIGHTS	17	
	1.	The Impact of Openness on the Technological Indust	ry17	
	2.	The Impact of Openness on Traditional Copyright In	dustries21	
	З.	The Impact of Openness on Scholarship	22	
v.	CON	CLUSION	25	

#### I. INTRODUCTION

Copyright law is the subject of increasingly contested debates around the world. Much of this reform is being driven by a perceived need to adapt outdated copyright laws to the digital age. Copyright owners often advocate that these reforms should center on expanding the length, scope, and enforceability of exclusive rights. However, there is a growing recognition that the digital environment warrants expansions in so-called user rights – rights to use copyrighted material without the permission of owners to facilitate a range of modern activities from social media to Internet search.<sup>1</sup>

Few empirical studies analyze the impact of different ways to expand user rights for the digital environment. Should we designate specific digital activities – like indexing, or linking or forwarding an email – that are lawful? Alternatively, should we adopt broader principles of fairness that can be applied to new uses over time? Some theories suggest the second option – adoption of user rights that are more open to unforeseen purposes subject to a flexible test of the fairness – is better for enabling innovation and many modern creative practices.<sup>2</sup> But the existing empirical literature on copyright says little about whether more open and flexible or closed and narrow user rights are in fact better for the core purposes of copyright such as promoting innovation and creativity.

One reason for the lack of empirical research on the impact of more open and flexible user rights has been the absence of a tool to measure changes in this variable of the law. To promote additional and enhanced research into the impact of user rights, we created the User Rights Database. The User Rights Database is an open access repository of coded data showing how and when copyright user rights have changed over time in a representative sample of different countries. The twenty-one countries in our database thus far (with more coming), are split evenly between developing and wealthy countries and are representative of every major region and copyright legal family. The data documents changes in user right openness and flexibility in each country over a period stretching from 1970 to 2016.

We have begun to use the User Rights Database in empirical research projects. The first insight we draw is that there is a general trend toward more open user rights over time in all of the countries. Civil as well as common

1 WIPO Copyright Treaty pmbl.(Dec. 20, 1996) (describing as a principle objective to promote "balance" between protections for copyright owners and user rights that serve "the larger public interest, particularly education, research and access to information"); accord Beijing Treaty on Audiovisual Performances pmbl. (Jun. 24, 2012); US-Korea Free Trade Agreement art.18.4 n.11 (June 30, 2007) ("For greater certainty, each

Party may adopt or maintain limitations or exceptions to the rights described in paragraph 1 for fair use, as long as any such limitation or exception is confined as stated in the previous sentence"); S. Rep. No. 114-42 (2015) (instructing "that U.S. trade agreements should contain copyright provisions that...foster an appropriate balance in copyright systems, inter alia by means of limitations and exceptions").

<sup>2</sup> This is sometimes referred to as the "fair use" position, although our data shows that openness and flexibility are not unique to "fair use" or common law systems.

law systems, for example, have ample experience with exceptions that are openly applicable to any work, for any use, and by any user subject to a flexible "fair use" or "fair practice" balancing test. It is not true that only common law countries can or do implement open and flexible exceptions. That is not to say all countries are the same. More exceptions that are open are unequally distributed. Developing countries in our sample are now at the level of openness that existed in the wealthy countries about thirty years ago.

Another insight from our data is that very few countries have sufficient user rights most needed to support creativity and innovation in the digital economy. These crucial digital exceptions include those permitting transformative and non-expressive uses, including for text- and data-mining. Countries with an open general exception, such as the U.S. fair use right, have been quickest to authorize these new uses.<sup>3</sup>

We used the database in a series of econometric tests. Our data supports the existing theoretical literature that suggests that more open user rights promote innovation and creativity. Namely, we find:

- More open user rights environments are associated with higher firm revenues in information industries, including software, and computer systems design.
- More open user rights environments are *not* associated with harm to industries known to rely upon copyright protection, such as publishing and entertainment.
- Researchers in countries with more open user rights environments produce more scholarly output and more high-quality output.

The rest of this paper describes our hypotheses, methodologies and results in more detail. Section II surveys the existing theoretical literature that suggests that more open user rights promote innovation and creativity. Section III describes the methodologies we used to construct the User Rights Database. Section IV reports the findings of our econometric analysis.

II. UNTESTED HYPOTHESES ON THE IMPACT OF USER RIGHTS

We do not know much about the impact of different ways to define copyright user rights.<sup>4</sup> The early work in the field on the benefits of user rights

<sup>3</sup> There are eight countries around the world that have a clause (whether called "fair use," "fair dealing," or something else) with the essential hallmarks of fair use. See Appendix II: Examples of Flexible Limitations and Exceptions from Existing and Proposed Laws, available at http://infojustice.org/flexible-use.

<sup>4</sup> Most of the economic literature on the impact of copyright focuses on the degree to which digital piracy may harm legitimate sales of works, compare Rahul Telang & Joel Waldfogel, Piracy and New Product Creation: A Bollywood Story (Nainz College Research Paper, 2014) (finding that high levels of piracy depress the production of new Bollywood films); with Joel Waldfogel, Bye, Bye Miss American Pie? The Supply of New Recorded Music Since Napster (NBER Working Paper No. 16882, 2011) (finding that increased file sharing through Napster led to no decrease in the creation of musical works), or on effects of copyright term extensions see Douglas Gomery, Research Report: The Economics of Term Extension for Motion Pictures (1993); see also Jeremy Reichman, The Duration of

to overcome market failure takes no position on the particular shape of user rights that may better serve even that limited purpose.<sup>5</sup> The debate around the world on whether countries should adopt "fair use"-like user rights turns on the question of whether more "open" and "flexible" rights may have benefits. Many benefits of more open and flexible user rights may likely be diffuse.<sup>6</sup> But at least two major hypotheses one frequently hears in copyright debates appeared to us as testable. It is often claimed that more openness in copyright user rights may drive innovation and growth in the technology sector. It is also frequently claimed that user rights that are more open may create larger stockpiles of inputs for creators, leading to more local production of works of creativity. Before explaining our methodologies for testing these claims, we review some of the most useful literature we found on these topics.

#### A. Innovation and Growth in the Technology Sector

Those who rely on fair use often claim it is better for innovative businesses. Google, for example, has frequently and publicly explained that a core reason it grew its business in California instead of the UK is that fair use is more conducive to innovative enterprise than fair dealing. Why?

Fair use and fair dealing look a lot alike. They are both general exceptions in the sense that they apply to multiple different uses and purposes in a single user right. There is no real differences in the law between a fair "use" versus a "dealing." Both broadly cover any potential use/dealing with a work that

Copyright and the Limits of Cultural Policy. 14 Cardozo Arts & Ent. L.J. 625-654 (1996); Raymond Shih Ray Ku et al., Does Copyright Law Promote Creativity? An Empirical Analysis of Copyright's Bounty, 62 Vand. L. Rev. 1669, 1671 (2009); Cecil C. Kuhne III, The Steadily Shrinking Public Domain: Inefficiencies of Existing Copyright Law in the Modern Technology Age, 50 Loy. L. Rev. 549 (2009); I.P.L. Png & Qiu-hong Wang, Copyright Law and the Supply of Creative Work: Evidence from the Movies (2009). There are a handful of studies on the impact of copyright "strength." See Lee B. Becker & Tudor Vlad, Copyright Consequences: Central European and U.S. Perspectives, 163-197 (Lee B. Becker & Tudor Vlad eds., 2003) (finding that stronger copyright protection has been associated with the production of more print media). But there is little studying the converse.

<sup>5</sup> See Wendy Gordon, Fair Use as Market Failure: A Structural and Economic Analysis of the "Betamax" Case and Its Predecessors, 82 Colum. L. Rev. 1600 (1982) (describing that she uses the term "fair use" generically to refer to any authorization of free use of a work)/The market failure literature generally finds theoretical economic justifications for free use rights when (and perhaps only when) markets lack sufficient mechanisms for information sharing and transaction-free exchanges to enable licensing on a willing buyerwilling seller model. Permitting free uses in such a context produces net gains to social welfare - transactions occur for no loss to the copyright owner. Id., see also Dan Burk & Julie Cohen, Fair Use Infrastructure for Rights Management Systems, 15 Harv. J.L. & Tech. 41-83 (2001). A related stream of literature theorizes that even piracy can produce net social benefits where it does not displace actual sales. See Carlos Primo Braga & Carsten Fink, Reforming Intellectual Property Rights Regimes: Challenges for Developing Countries, 1 J. Int'l Econ. L. 537-554 (1998). But the justifications for user rights is much broader than market failure, even if we focus on its economic aspects. See Mark A. Lemley, Property, Intellectual Property, and Free Riding, 83 Tex. L. Rev. 1031, 1076 (2005) (describing the fallacy of overprotecting rights to eliminate all "free riding" and calling for a focus instead on the ultimate utilitarian justification of the minimum scope of exclusive rights consistent with giving due reward to creators to incentivize production and innovation).

<sup>6</sup> Brett Frischmann & Mark Lemley, Spillovers, 100 Colum. L. Rev. (2006).

may be covered by a copyright protection (e.g. reproduction, display, communication, etc.). The main difference between them is that the UK right operates on a closed list of purposes. To be a fair dealing in the UK statute, one must be using the work ONLY for the purposes of non-commercial research or study, criticism or review, or for the reporting of current events. Thus, the best way to analyze Google's claim is one that, in addition to whatever generality and flexibility of the fairness test that the UK law may provide, it is useful for innovation to have that right be open to the purposes for which it may be used.

This theme – that the openness of fair use is helpful for innovation and modern technology industries – appears in the literature. The basic idea is that laws that permit a larger scope for new technologies to use works in new ways, without previous approval by the legislature, creates a kind of store of resources promoting investments in technological innovation.<sup>7</sup> A related literature describes the massive investments in the US economy from these so-called "fair use industries."<sup>8</sup>

For the most part, this literature is theoretical rather than empirical. The fair use industry studies do not actually claim that changes in fair use will necessarily alter the fair use industries in any way. The implication is made but not proven. The empirical studies that have been done are limited to before/after policy change studies in single countries and over a comparatively short period of time.<sup>9</sup> Most of this literature also supports, but does not actually seek to test, that it is the openness of fair use that leads to

<sup>7</sup> Fred von Lohmann, Fair Use as Innovation Policy, 23 Berkeley Tech. L.J. 8 (2008) (describing "fair use" rights, by which he means generally any private copying rights, as providing a "reservoir of incentive" to the development of private copying technology industries form the VCR to the I-Pod); see also Michael Palmedo, R&D Spending and Patenting in the Technology Hardware Sector in Nations With and Without Fair Use (PIJIP Research Paper Series, Paper No. 02, 2017) (finding that technology hardware firms in countries with fair use spent more on research and development and received more patents); Joshua Lerner, The Impact of Copyright Policy Changes on Venture Capital Investment in Cloud Computing Companies, CCIA (2014) (demonstrating how a court ruling clarifying copyright user rights increased venture capital funding to American cloud technology firms); Michael A. Carrier, Copyright and Innovation: The Untold Story, 891 Wis. L. Rev. (2012) (focusing on the strength of copyright enforcement rather than exceptions, finding that aggressive online enforcement deterred venture capital funding for new technologies related to online music sharing).

<sup>8</sup> Andrew Szamosszegi & Mary Ann McCleary, Fair Use in the U.S. Economy, CCIA (2017) (employing WIPO's methodology for the study of copyright industries to those that rely on copyright exceptions, in the U.S., finding that they employ 18 million workers and accounted for 16% of the U.S. economy).

<sup>9</sup>See Roya Ghafele &Brooke Friedman, .4 footnote 11, exptions for Libraries and Archives, Benjamin Gilbert, A Counterfactual Impact Analysis of Fair Use Policy on Copyright Related Industries in Singapore (2014) (finding that technology hardware firms in Singapore enjoyed faster growth after the nation's introduction of fair use in 2006); Lerner (finding that clarification of fair use of remote DVR providers led to an explosion of investment into twhat is now the cloud storage industry); Barbara Biasi & Petra Moser, Effects of Copyright on Science: Evidence from the WWII Book Replication Program (2016) (using a natural experiment to test the relationship between unfettered access to science knowledge and research output; the U.S.'s suspension of copyright on German science publications during World War II drove subsequent innovations that can be found in patent citations to these German works).

the benefits they find.

#### B. Creativity and New Works

Another major argument in favor of fair use like provisions is that they promote more and better works of creativity. It has been posited, for example, that scholars and firms engaged in research will do better in countries that allow greater rights to access and use published works.<sup>10</sup> Others explain how greater user rights may contribute to the quality or value of creative output.<sup>11</sup> Little of this literature zeros in, however, on the particular attributes of user rights that may be better or worse at promoting the ends they identify.

Empirical studies are also relatively limited. Studies have shown that more text and data mining research is published from countries that have adopted rights to use works for these purposes.<sup>12</sup> Extensive survey evidence has shown that knowledge of fair use rights among US filmmakers leads to higher production values of their films;<sup>13</sup> and correlatively that lack of

<sup>10</sup> Andrew Gowers, Gowers Review of Intellectual Property, HMSO (2006) (asserting that stronger research exceptions "create greater scope for research on protected material by universities and business and expand the stock of knowledge"); see also Joanna Adcock & Edward Fottrell, The North-South Information Highway: Case Studies of Publication Access Among Health Researchers in Resource-Poor Countries, Global Health Action (2008) (surveying health researchers from nine low income countries, finding that poor access to current literature in their fields lessened their published output); Ana Langer et al., Why Is Research from Developing Countries Underrepresented in International Health Literature, and What Can Be Done About It? 82 Bull. World Health Organ. 797-803 (2004) (highlighting limited access to published literature as a barrier to further research into diseases prevalent in poor countries); Barbara Biasi & Petra Moser, Effects of Copyright on Science: Evidence from the WWII Book Replication Program (2016) (using a natural experiment to test the relationship between unfettered access to science knowledge and research output; the U.S.'s suspension of copyright on German science publications during World War II drove subsequent innovations that can be found in patent citations to these German works).

<sup>11</sup> Christophe Geiger, Promoting Creativity through Copyright Limitations: Reflections on the Concept of Exclusivity in Copyright Law, 12 Van. J. Ent. & Tech. L. 515 (2010) (arguing that broader rights to use copyrighted materials may lead to higher production values in creative communities); Matthew J. Baker & Brendan M. Cunningham, Court Decisions and Equity Markets: Estimating the Value of Copyright Protection, 49 J.L. & Econ. 567, 567-596 (2006) (testing the effect of court cases on the value of copyright works); Yauhiro Arai & Shinya Kinukawa, Copyright Infringement as User Innovation, 38 J. Cult. Econ. 131-144 (2014) (studying Japanese Dojinshi and finding value created by these derivative works. It is notable that in Arai and Kinukawa's model, producers of originals can maximize their welfare by ignoring Dojinshi even if transactions costs fall).

<sup>12</sup> Christian Handke et al., Is Europe Falling Behind in Data Mining? Copyright's Impact on Data Mining in Academic Research, 1-22 (2015), available at https://papers.ssrn.com/sol3/papers.cfm?abstract\_id=2608513; see also Sergey Filippov, Mapping Text and Data Mining in Academic and Research Communities in Europe, The Lisbon Council (2014); Ian Hargreaves et al., Report from the Expert Group on Standardisation in the Area of Innovation and Technological Development, Notably in the Field of Text and Data Mining, European Commission (2014) (these papers find that countries with copyright exceptions allowing datamining without the consent of rightholders produce more research that use these techniques). See also Jerome Reichman & Ruth Okediji, When Copyright Law and Science Collide: Empowering Digitally Integrated Research Methods on a Global Scale, 96 Minn. L. Rev. 1363, 1365-66 (2012) (justifying the need for extraction and reuse of pertinent scientific data); Ian Hargreaves, Digital Opportunity: A Review of Intellectual Property and Growth (2011) (illustrating the importance of text and data mining exceptions specifically to medical professionals). <sup>13</sup> Patricia Aufderheide & Peter Jaszi, Reclaiming Fair Use: How to Put Balance Back

<sup>7</sup> 

knowledge of user rights (namely the quotation right) in South Africa has depressed production values.<sup>14</sup> But as with the work on innovation and the technology industry, cross-country, multi-period studies on the impact of particular definitions of copyright user rights are totally lacking.<sup>15</sup>

Theme	Author	Hypothesis
Investment,	Von Lohmann	Fair use leads to greater innovation – non-empirical
innovation & technology firm	Palmedo	Fair use leads to more R&D spending & patents in tech hardware
performance	Lerner	Clarification of user right led to more venture capital in cloud sector
	Carrier	Aggressive copyright enforcement depressed innovative investments
	Biasi and Moser	Access to more works led to more innovations drawing on them
	Ghafele and Gilbert	Fair use led to positive outcomes in Singapore
Creativity and	Aufderheide and Jaszi	Utilizing fair use raises film production values
new works	Geiger	More robust copyright exceptions lead to more creative works
	Aria Kinukawa	Greater openness in copyright leads to more creative works
	Handke, Guibault, Vallbé	Copyright limitations for text- and datamining shape research output
	Filippov	Copyright limitations for text- and datamining shape research output
	Hargreaves 2014	Copyright limitations for text- and datamining shape research output
	Hargreaves 2011	Copyright limitations for text- and datamining shape research output
	Reichman & Okediji	Researchers need better access to research and data
	Adcock and Fottrell	Lack of access to copyrighted journals hinders medical research
	Langer et al	Lack of access to copyrighted journals hinders medical research

**Table 1: Summary of Previous Literature** 

#### III. DEVELOPING THE USER RIGHTS DATABASE

We set out to change the state of affairs in which the most relevant policy arguments about the value of more open and flexible copyright user rights are insufficiently examined in the empirical literature. Our first step in this process was to convene a group of leading copyright economists and researchers to discuss ways to improve the state of the field.<sup>16</sup> One answer to

8

in Copyright, University of Chicago Press (2018) (recounting examples where knowledge and use of fair use by filmmakers led to increased value productions).

<sup>&</sup>lt;sup>14</sup> Sean Flynn and Peter Jaszi. Untold Stories in South Africa: Creative Consequences of the Rights Clearance Culture for Documentary Filmmakers, White Paper (2010).

<sup>15</sup> National Research Council, *Copyright in the Digital Era: Building Evidence for Policy*, The National Academies Press (2013), available at https://doi.org/10.17226/14686. For an example of the kind of work that is lacking in the area of user rights, *see* Walter G. Park, *The Copyright Dilemma: Copyright Systems, Innovation and Economic Development*, 64 J. Int'l Aff. 1, 64 (2010).

<sup>16</sup> Information regarding the meeting on the Law and Economics of Copyright User Rights held on September 26, 2013 is available at http://www.pijip.org/events/law-and-economics-of-copyright-users-rights/.

this question stood out – we frequently heard that there was no existing database capturing changes in laws over time that one could use as an independent variable in empirical projects. Thus was born our drive to create the User Rights Database.

For a policy audience, the key question to answer is how different formulations of policy – here copyright user rights – may impact other (aka "dependent") variables. There are readily available sources of dependent variable data, as we describe and use below. What is lacking is a resource to measure changes over time in the independent variable – different formulations of user rights policies.

#### A. Mapping Openness, Flexibility & Generality

The first step in our process for constructing the User Rights Database was to identify the variables in the construction of user rights to measure. We began our research by identifying countries with and without "fair use" rights modeled on Section 107 of the U.S. Copyright Act. But we quickly observed that terminology alone could not define who did and did not have a "fair use" right. As Band shows, for example, some "fair dealing" countries, e.g. Singapore, have an open general exception that is more like the US fair use right than UK fair dealing.<sup>17</sup> But openness to purpose is not unique to fair use rights. South Africa's quotation right permits the quoting of any work, in any other work, for any purpose (e.g. not only "criticism"), subject to compliance with "fair practice." How would we define that?

The project collected and analyzed a large number of copyright laws from around the world.<sup>18</sup> What we found is that many – indeed most – have one or more exceptions with at least one of the following elements often associated with fair use:

- *Openness*: the user right can be applied to an open, as opposed to a defined (aka closed), list of purposes, uses, works or users;
- *Flexibility:* the user right is applied through a flexible proportionality test that balances the interests of the rights holder with those of the user and general public;
- *Generality:* the exception promotes uniform application by applying a single flexible test to a group of multiple uses or purposes.

Using this terminology, we can distinguish between different operative elements of user rights without relying on their own terminology. The U.S. fair use right in Section 107 is open (in each dimension), flexible, and general. The UK fair dealing clause is a flexible, general exception – but it is not open

<sup>17</sup> Jonathan Band, The Fair Use/Fair Dealing Handbook (2015).

<sup>18</sup> See Masterlist: Limitations and Exceptions Provisions in National Laws, http://infojustice.org/flexible-use. The project also reviewed past studies and convened legal and economic members of the Global Expert Network on Copyright User Rights in several workshops to discuss research methodologies.

to any purpose. The South African quotation right is open to any purpose and is flexible, but is not open to any kind of use and is not general. We set out to capture differences in at least this level of detail.

#### B. Over Time

There are a small number of useful resources that distinguish elements in the design of user rights. There are extensive studies of differences in the formulations of common law (aka "fair use" and "fair dealing") and civil law "closed list" exception systems.<sup>19</sup> Others have catalogued fine differences between the wording of laws within "fair use" and "fair dealing" countries – interestingly reporting the lack of difference between the two categories.<sup>20</sup> None of these resources provide the grist for the mill of independent variables, however, because none tracks changes in the elements they describe over time. To enable a range of empirical – especially econometric – methodologies, we need to know not only how policy contexts differ between countries now, but also how (and when) they have changed.

#### C. Through an Expert Survey

To capture the detail in the specificity of user rights design in a broad range of countries over time we needed help. The WIPO Lex database has English versions of a variety of laws from many countries, often over time. We could use that resource to track changes in the statutory law, but that method would not allow us to tap into local knowledge that would be hard to find through book research about how other components of the law were changing, including case law. We chose to rely on the expertise of our friends.

Luckily, friends were at hand. As described above, this research is the product of a community. We have been part of the building, since 2011, of the Global Expert Network on Copyright User Rights, a group of experts from around the world doing research and providing technical assistance on the value of user rights to society.<sup>21</sup> Our research program at American University is also an affiliate of the Creative Commons Affiliate Network, which has a "legal lead" in scores of countries around the world. From these networks we sought individuals willing and able to chart the history of

<sup>19</sup> See e.g. Max Planck Institute for Innovation and Competition; World Intellectual Property Organization (WIPO), Standing Comm. on Copyright and Related Rights(SCCR), Study on Copyright Limitations and Exceptions for Libraries and Archives, SCCR/30/3 (June 10, 2015); ; WIPO, SCCR, Draft Study on Copyright Limitations and Exceptions for Educational Activities, SCCR/32/4 (May 9, 2016); World Intellectual Property Organization (WIPO), Standing Comm. on Copyright and Related Rights (SCCR), Heleted Proventing Coccession (SCCR) (2017)

Updated Report on the Questionnaire on Limitations and Exceptions, SCCR/21/7 (Oct. 2, 2010).

<sup>20</sup> Jonathan Band, The Fair Use/Fair Dealing Handbook (2015) (reporting, e.g., that the "fair use" general exception in Uganda is not open to application to a use for any purpose, but the "fair dealing" general exception in Singapore is).

<sup>&</sup>lt;sup>21</sup> The names of the founding network members are identified at <u>http://infojustice.org/flexible-use</u> Currently the Network is much larger – including over 80 individuals from over 50 countries.

openness in their copyright laws with us.<sup>22</sup>

We identified twenty categories of user rights common in many copyright systems, listed below.

### 20 Limitations and Exceptions

- General Exception
- Quotation
- Education
- Research
- Personal or Private Uses
- Computer Programs
- Databases or Other Compilations of Non-Original Facts
- Text- and Datamining
- Library Rights
- Disability Access

- Transformative Use
- Parody and/or Satire
- Incidental Inclusion
- Panorama right
- Orphan Works
- National Government Works
- Exhaustion of Rights
- Safeguards From Secondary/ISP Liability
- Temporary Copies for Technological Processes
- Supremacy of Contracts

We chose the period 1970-2016 to capture the modern period in copyright law reform, coinciding with the introduction of technologies like the photocopy machine and videocassette recorder through the present.

For each user right, the survey asks when over time it has permitted various dimensions of openness (e.g. to works, purposes and users), as well as whether the exception has a flexible balancing test. An example of one page of the survey is included below. In total, it collects over 120 inputs about the construction of user rights in each country over time, providing a rich source for measuring change.<sup>23</sup>

<sup>22</sup> The names of the respondents and their completed surveys are available at <u>http://infojustice.org/survey</u>.

<sup>23</sup> The instrument is available at http://infojustice.org/survey

1. General	I Exception						
Instructions:							
Column (1)	Enter the ranges of years since 1970, if any, when the law included a general exception for the use of copyrighted works						
Columns (2-6)	Enter the ranges of years since 1970, if any, when the characteristics listed in the column headers applied to the general exception						
Column (7)	Provide citatio	ons to the law (i	ncluding legisla	ted law, regula	tions, and court	cases) that sup	port your answers
	(1) Exception	(2) Open to	(3) Open to	(4) Open to	(5) Open to	(6) Subject to	(7) Citations
	recognized	any purpose	commercial	use of any	any type of	a balancing	
	-		uses	type of work	user	test	
Clearly							
Included							
Mostly/							
Probably							
Included							
Mostly not/							
Probably Not							
Included	L						
Not							
Included							

(8) Comments

We defined both "law" and "user rights" broadly. We wanted to make sure that we broadly captured all relevant changes in the law, whether or not they were included in the statute itself.<sup>24</sup> We also wanted to identify user rights, whether they occurred in a "limitation," "exception," definition of the scope of protection, or elsewhere. We therefore instructed our respondents to define both "law" and "user rights" "broadly to document the full range of legal permission to use copyright material without authorization that exist in all facets of law."25

We recognized that degrees of uncertainty may come with policy change over time involving different branches of government. We wanted to capture the fact that "changes in the law often occur through periods of reinterpretation in which there may be periods of ambiguity."<sup>26</sup> This is particularly, but not only, the case in common law countries.<sup>27</sup> We therefore

12

<sup>24</sup> In many countries, judicial or administrative rulings may change the openness of user rights. Canada is a place where this has happened recently. See Michael Geist, The Copyright Pentalogy: How the Supreme Court of Canada Shook the Foundations of Canadian Copyright Law (2013).

<sup>25</sup> We used the following definitions:

<sup>&</sup>quot;Law" is meant to include all authoritative, published rules or interpretations. Such law may include statutory law, administrative regulations or directives, decisions by courts, enforcement agencies, or others.

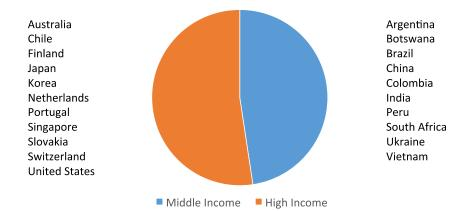
<sup>&</sup>quot;User rights" is defined as any functional permission to use copyright protected material without authorization of the right holder. User rights may exist in any part of the law, including in limitations or exceptions to protection, in definitions of the scope of protection or of copyrightable subject matter, in automatic remuneration schemes (a.k.a. liability rules or statutory licenses), and in protections from liability or enforcement. User rights may exist within copyright specific statutes or decisions, or by virtue of other areas of law, such as constitutional rights, competition, consumer protection, or other fields of law.

<sup>26</sup> PIJIP, Copyright User Rights Survey 1, 2 (2016) available at http://infojustice.org/survey.

<sup>27</sup> Although there may be formal distinctions in the treatment of judicial precedent between civil and common law countries, all of our civil law experts opined that judicial

asked respondents for their "judgment on the degree of clarity in the law in regard to each user right" by permitting the identification of periods in which a particular element of a user right was provided on a four point spectrum between "not included" and "clearly included."

We actively recruited inputs from a diverse set of countries from different regions, legal systems, and development levels, and received responses from an initial 21 countries.<sup>28</sup>



### **21 Country Responses**

After receiving each completed survey, we reviewed them and corresponded with authors to clarify answers. We had law student researchers cite-check each response. Completed surveys were then coded. We gave a score of 0 where a law did not have a particular element up to a 3 if the law "clearly" had the element.<sup>29</sup> The final survey responses are posted online, in both original and coded form.<sup>30</sup>

The outcome is the User Rights Database. It is the only database in existence containing information on change in the fine details of copyright user rights over time in a broad set of representative economies around the

action can and does change the effective operation of the law in civil law countries. In Brazil, for example, a series of judicial decisions has had the effect of recognizing an open, flexible, and general exception even without statutory change or a formal system requiring the following of judicial precedent. See survey response of Allan Rocha de Souza from Brazil, available at http://infojustice.org/survey.

<sup>28</sup> The experts who contributed to the study include: Beatriz Busaniche, Argentina; Kimberlee Weatherall, Australia; Enyinna S. Nwauhce, Botswana; Allan Rocha de Souza, Brazil; J. Carlos Lara, Chile; Hong Xue, China; Marcela Palacio-Puerta, Columbia; Taina Pihlajarinne & Anette Alén-Savikko, Finland; Shamnad Basheer & Pankhuri Agarwal, India; Tatsuhiro Ueno & Ayuko Hashimoto, Japan; Heesob Nam, Korea; Marco Caspers, Netherlands; Miguel Morachimo, Peru; Teresa Nobre, Portugal; Daniel Seng & David Tan, Singapore; Zuzana Adamová, Slovak Republic; Caroline Ncube, South Africa; Simon Schlauri, Switzerland; Maksym Naumko & Andriy Bichuk, Ukraine; Rami Olwan, United Arab Emirates; Peter Jaszi, United States; Nhan T.T. Dinh, Vietman. The study and responses are available at http://infojustice.org/survey.

<sup>29 1</sup> and 2 indicate it is "probably not" or "probably or mostly" present.

<sup>30</sup> Available at http://infojustice.org/survey.

world. While it is not finished – we plan to fill it out with more countries over time – our publishing of it fills a gap in available research tools for studying the impact of copyright policy.

#### IV. RESULTS AND ANALYSIS

Having constructed the database, we set out to model its use in relation to the major untested questions we derived from our literature review on the impact of user rights on innovation in technology industries and the creation of new works. We also sought to test the often-stated view that more open or flexible exceptions are confined to the US, or to common law countries.

Our findings from these initial tests with the data include that:

- There is a general trend toward more open user rights over time in all of the countries, but developing countries in our sample are about 30 years behind on average;
- More open user rights environments are associated with higher firm revenues in information industries, including software, and computer systems design; but are *not* associated with harm to copyright intensive industries.
- Researchers in countries with more open user rights environments produce more scholarly output and more high-quality output.

#### A. Trends in User Rights Reform

#### 1. The Development Gap

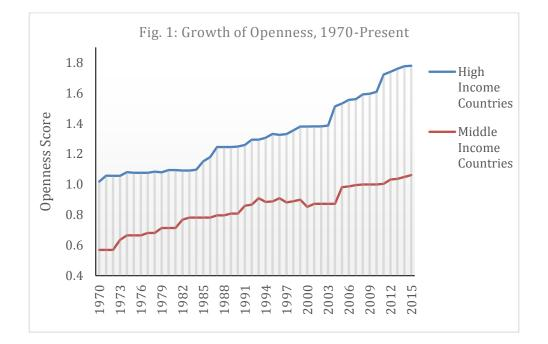
In our sample, all of the countries have moved toward more open user rights over time. The shift toward adopting general exceptions that are fully open and flexible is just one trend line in the data.<sup>31</sup> Even where countries – including civil law countries – focus on specific exceptions, such as for education, the means used is more commonly to make the new exception more open to different works, uses and purposes within the scope of the exception. All of our laws, in this sense, are becoming more open. But we are no all becoming more open at an equal pace.

To study the openness of copyright laws in our respondent countries, we combine the 76 questions pertaining to openness of various exceptions into an "openness score," the unweighted average of the coded answers for each year. Figure 1 reports the average scores of two subsets of respondent countries – the 11 high-income and 10 middle-income countries in our set. A value of 3.0 would indicate that every user right is fully open to all works, uses, and users. On average, there is a clear upward (toward more open) trend for both the high- and middle-income subsets, indicating a greater opening of

<sup>&</sup>lt;sup>31</sup> For a recent discussion of this trend, see Peter Yu, Customizing Fair Use Transplants Texas A&M University School of Law Legal Studies Research Paper No. 17-78

user rights provisions across the board.

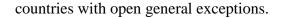
We are not all moving together. We see little difference in the trends between civil and common law countries. The big difference we see is in countries of different development levels. Contrary to the political rhetoric of some that portray developing countries as strategic free riders, openness in copyright user rights is more the strategy of the north than the south. The high-income countries in our study have more open user rights in their laws, and the gap between them and developing countries has been growing since the early 1990s. As one participant from a developing country at a workshop of ours remarked on seeing the data, "we [developing countries] are 30 years behind!"

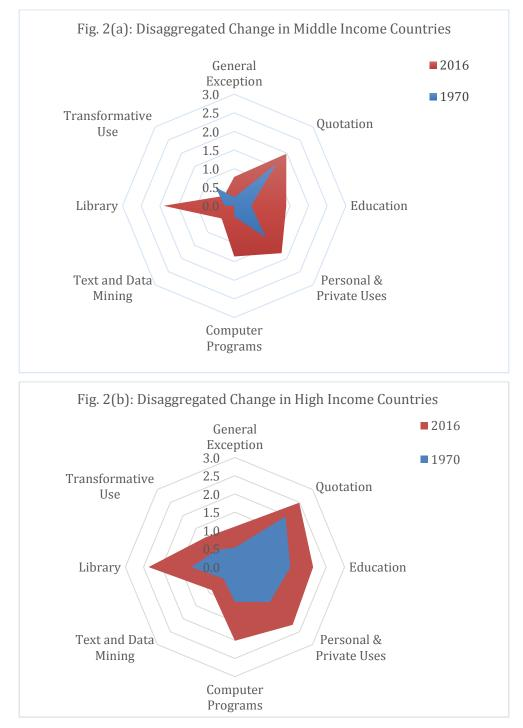


#### 2. The Digital Gap

There is also a gap in the adoption of digital user rights. It is commonly posited by policy makers and advocates that it is the digital environment that is demanding change. One might therefore hope to see in the data a trend toward adoption of some of the categories of user rights that are most enabling of digital technology and Internet culture. We therefore searched for trends toward adopting new digital rights, including rights to transformative uses – uses that transform material into totally new works, like a mash-up – and to use works for "non-expressive" purposes, such as for text and data mining.<sup>32</sup> But adoption of such rights is rare, and is concentrated in the

<sup>32</sup> See Matthew Jockers, Matthew Sag & Jason Schultz, Digital Archives: Don't Let Copyright Block Data Mining, 490 Nature 29-30 (October 4, 2012); Matthew Sag, Copyright and Copy-Reliant Technology, 103 Northwestern University Law Review 1607–





Figures 2(a) and 2(b) show the average openness in eight subsections of the overall openness score. The origin of each is zero. The center of the radar

1682 (2009).

graph thus represents an openness score of zero for each area of user rights. The maximum value for each is three, which would indicate that a particular limitation is fully open to any user, any type of work, and for any purpose. Figure 2(a) shows the average from the middle-income countries in our sample, and figure 2(b) shows the average for the high-income countries. In each, the blue area represents the scores from 1970 and the orange represents if from 2016. In both subsets of countries, there is more openness in quotation, education, personal use, and library exceptions. Few countries, and almost no developing countries, have sufficient user rights most needed to support the digital economy, including for transformative use or text- and datamining, or a general exception that can adapt to new technologies.

#### B. The Impact of Open User Rights

Having established trends in the data on the degree to which countries are adopting more open user rights, we set out to test our two major hypotheses about potential effects – that user rights may promote innovation and technology industry growth, and that they may promote more and higher quality creative output. We find positive results in both regards, without evidence of harm to traditional copyright industries.

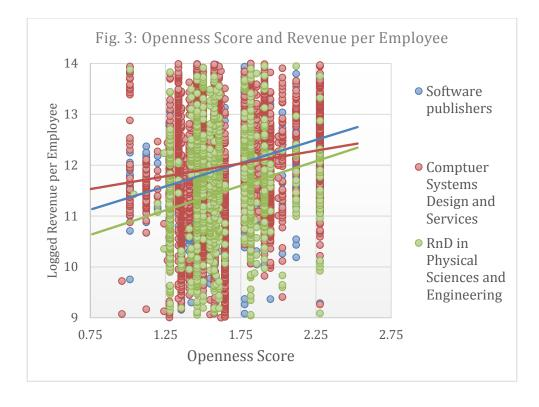
- 1. The Impact of Openness on the Technological Industry
- a. Domestic Technology Industry

Our research shows that domestic firms in industries reliant upon copyright user rights tend to have greater revenues when their laws include more open copyright user rights (and after controlling for other determinants).

We collected firm-level data from Thomson Reuters for companies in select industries based in the countries represented in our Copyright User Rights Database, other than the United States (which is an upper-bound outlier). The industries selected were the software, computer systems design, and scientific R&D industries, identified by North American Industry Codes 5112, 5415, and 5417. The correlation between the openness score and logged<sup>33</sup> revenue per employee is visually represented (without controls) in Figure 3.<sup>34</sup>

<sup>33</sup> Economists usually take the natural logarithm of skewed datasets to perform econometric analysis. Technically, a natural logarithm is the logarithm to base e(=2.718...), meaning it is the value x to which the constant e must be raised in order to equal the original value of the observation. In practical terms, natural logarithms convert skewed datasets into datasets approximating a normal distribution, allowing for econometric analysis. They also change interpretation of the coefficients in regression analyses to indicate percent changes rather than unit changes of the original data.

<sup>34</sup> Note that a one-unit increase in our openness score is a very substantial increase in the actual openness of limitations in a country's copyright law, since our Openness Score runs from 0 to 3.



We next ran separate regressions for each industry to test the general correlation with controls for other major factors that could account for the differences observed. The number of each firm's full-time employees is used to control for firm size. We used World Bank data on GDP per capita and population to control for country wealth and size, respectively, and used fixed effects to control for time. Table 2 presents the results.

As shown in Table 2, our openness score has a positive and highly statistically significant relationship with total revenue in all three industries, controlled for other factors. A one-unit increase in the openness score is associated with an increase in revenues of 50%-70%, even while holding firm size, country wealth, and country size constant, and controlling for time.<sup>35</sup>

<sup>35</sup> The overall model describes the variation in the data quite well. The size of the firm has the strongest association with the size of revenues, as expected. Software publishers and computer system design firms have higher revenues when they are operated in wealthier countries, though the relationship between revenues and wealth is insignificant for the R&D firms. The R-squared for each of the industries is 0.72 or better, indicating a good overall fit. An R-squared is the most commonly used measurement of the quality of a full regression model. It measures the percentage of the variance around a fitted regression line that is jointly explained by all of the covariates. We have also run the same regressions using net income instead of total revenue, finding a positive, significant relationship between this variable and openness for firms in the software publishing and computer system design industries. However, there is no longer a positive, significant relationship for science R&D firms. There is less data available for net income than total revenue, especially for the R&D firms, which may influence these results. Still, the findings generally support the overall finding that openness in copyright limitations is associated with positive outcomes for firms in industries relying upon copyright limitations.

VARIABLES	(1)	(2)	(3)
	Software	Computer Systems	R&D in the
	Publishers	Design and Related	Physical
		Services	Engineering and
			Life Sciences
Openness	0.501***	0.652***	0.696***
	(0.0861)	(0.0802)	(0.246)
(Log) Employment	0.945***	0.912***	1.143***
	(0.0181)	(0.00820)	(0.0285)
GDP per capita	1.49e-05***	1.58e-05***	2.68e-06
	(1.73e-06)	(1.49e-06)	(3.69e-06)
Population	-4.47e-10***	-1.82e-10***	-4.73e-10**
-	(6.08e-11)	(5.60e-11)	(2.00e-10)
Constant	11.05***	11.05***	9.670***
	(0.189)	(0.168)	(0.497)
Observations	2,643	6,455	999
R-squared	0.742	0.780	0.714
Time FE	Yes	Yes	Yes

## **TABLE 2:** Firms in Industries that Rely on Copyright Limitations**Dependent Variable:** (Logged) Total Revenue

Robust standard errors in parentheses \*\*\* p<0.01, \*\* p<0.05, \* p<0.1

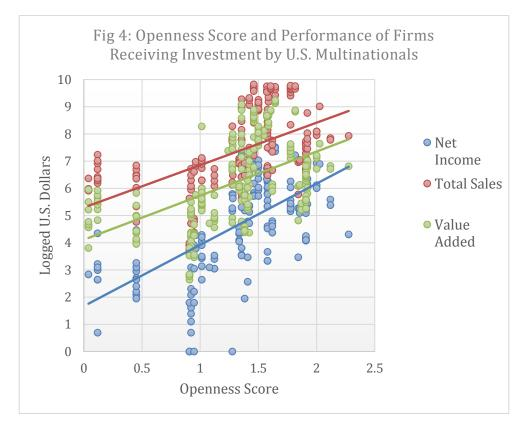
#### b. Impact of Openness on Returns to Foreign Affiliates of Multinationals

Next, we tested the effect of copyright openness on returns to firms receiving foreign direct investment from the United States. This study was in part to provide a proxy for testing the trade impacts of copyright balance, a topic to which we plan to return. We found a positive relationship between openness in copyright user rights and returns to firms that partner with U.S.based Multinationals.

This set of tests used industry-level data on foreign affiliates of American Multinational Enterprises, taken from the Bureau of Economic Analysis.<sup>36</sup> We collected data on three variables of interest: net income, total sales, and value added for affiliates in the Scientific and Technical Services sector between 1999 and 2014. These are the industries under the two-digit NAICS code 54, which include research and development services and computer systems development, among others.<sup>37</sup>

<sup>36</sup> The data is available at the two-digit North American Industry Classification System (NAICS) level of disaggregation. The BEA tables are available at https://www.bea.gov/international/di1usdop.htm.

<sup>37</sup> NAICS identifies industries at different levels of disaggregation, which are indicated by the number of digits. Two-digit classifications are very broad (i.e. - NAICS 54: "Professional, scientific, and technical services"), and more precise classifications are nested underneath and indicated by more digits (i.e. - NAICS 5415: "Computer systems



As demonstrated by Figure 4, affiliates in this sector tend to have greater net income and total sales when they resided in countries with greater openness of copyright user rights, and they tend to have more value added by their affiliates in these countries.

To control for other factors that ought to affect industry returns, we ran a series of regressions testing the relationship of openness to each of the three dependent variables: net income, total sales, and value added. In these regressions, GDP per capita and population control for the wealth and size of the national markets in which the affiliates operate, and fixed effects control for time. The results are presented in Table 3.<sup>38</sup>

design and related services"). For data on the activities of foreign subsidiaries of U.S. MNEs, the Bureau of Economic Analysis only provides data at the two-digit level of disaggregation.

<sup>38</sup> The coefficient on our openness score is positive and statistically significant at the 99% level of confidence for each of the three tests. The coefficients on the control variables are also positive and significant, as expected, and R2s between 0.67 and 0.79 indicate a good overall fit. Taken together, the results indicate that openness is associated with greater returns to foreign affiliates of U.S. firms in these industries, even when controlling for other factors that also affect returns (wealth, market size, and time).

	Dep. Var.:	Dep. Var.:	Dep. Var.:	
VARIABLES	(Logged)	(Logged) Total	(Logged) Value	
	Net Income	Sales	Added	
Openness Score	1.197***	0.286***	0.323***	
	(0.179)	(0.0967)	(0.0941)	
(Logged) GDP per capita	1.104***	1.228***	1.287***	
	(0.101)	(0.0672)	(0.0600)	
(Logged) Population	0.808***	0.798***	0.927***	
	(0.0658)	(0.0402)	(0.0388)	
Constant	-21.47***	-18.51***	-22.44***	
	(1.809)	(1.131)	(0.989)	
Observations	175	204	255	
R-squared	0.679	0.790	0.783	
Time F.E.	Yes	Yes	Yes	
Deduct standard arrors in parentheses				

# Table 3: Regression results for NAIC 54Professional, Scientific, and Technical Services

Robust standard errors in parentheses

\*\*\* p<0.01, \*\* p<0.05, \* p<0.1

#### 2. The Impact of Openness on Traditional Copyright Industries

We next sought out to test whether the gains to technology firms come at a cost to traditional copyright intensive industries – such as book publishers, music publishers, and motion picture and video producers. We find no evidence of such a cost.

We again use total revenue as the dependent variable, the openness score as the independent variable of interest, and the same set of controls. As shown in Table 4, there is no negative association between the openness of copyright limitations and revenues among the firms in our sample. Actually, there is a significant *positive* relationship between openness and revenues. We are not speculating the reason why – we only intend to demonstrate that there is no negative association between the two, and thus to show that openness in copyright limitations does not harm firms in these industries.<sup>39</sup>

<sup>39</sup> In each regression, firm size and national wealth are positively associated with revenues, as expected. The R2 scores of 0.75 or over indicate a good overall fit. It is notable that our data source contains observations for fewer firms in this set of industries (especially music publishers), so our regressions involve smaller sample sizes. When we reran the tests on firms' net income instead of total revenue, the significant positive relationship between openness and revenues remained for all three industries. The control variables still behave as expected, though the number of observations fell.

	(1)	(2)	(3)	
VARIABLES	<b>Book Publishers</b>	Music Publishers	Motion Picture and	
			Video Production	
Openness	1.084***	2.607***	1.193***	
-	(0.146)	(0.822)	(0.156)	
(Log) Employment	0.861***	1.098***	1.021***	
	(0.0488)	(0.144)	(0.0360)	
GDP per capita	3.93e-05***	7.69e-05***	1.16e-05***	
	(2.82e-06)	(1.72e-05)	(3.26e-06)	
Population	1.58e-10	1.63e-09***	-6.64e-10***	
	(2.01e-10)	(5.48e-10)	(1.49e-10)	
Constant	10.24***	5.083**	10.75***	
	(0.253)	(2.114)	(0.404)	
Observations	504	60	504	
R-squared	0.748	0.900	0.766	
Time FE	Yes	Yes	Yes	
Debugt step dand support in research ages				

## **TABLE 4:** Firms that rely on copyright protection**Dependent Variable:** Logged total revenue

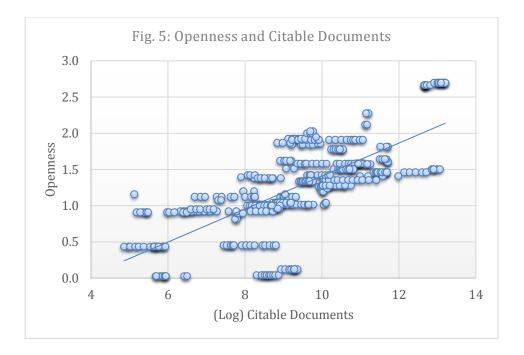
Robust standard errors in parentheses \*\*\* p<0.01, \*\* p<0.05, \* p<0.1

#### 3. The Impact of Openness on Scholarship

Our final tests of copyright openness were directed at our hypothesis that more open copyright user rights would be of benefit to the creation of new works. We focused on works of scholarship both because of the relationship of scholarship to access to previous works and because of the availability of trend data over time. We find that more open copyright user rights are positively associated with the quantity and quality of scholarship production.

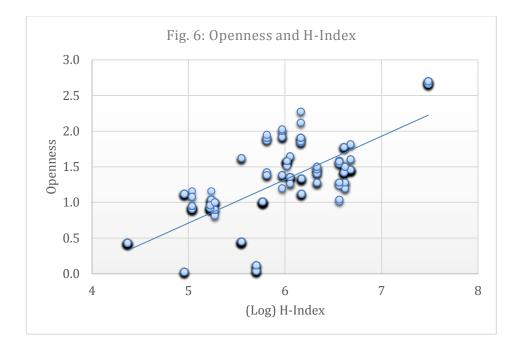
We obtained data on the number of citable documents produced by researchers in each country from the SCImago Journal & Country Rank, which aggregates citations data from the Scopus database, which draws citation data from over 21,500 titles from more than 5,000 international publishers.<sup>40</sup> Figure 5 shows the positive relationship between our openness score and research output as measured by citable documents.

<sup>40</sup> The citable documents, data, and other citations data including the H index, is available for download from Scimago at http://www.scimagojr.com.



While the number of citable documents published by a country is an indicator of the quantity of scholarly output, it does not address the quality. To test the relationship between openness and the quality of scholarly output, we use the "H-index." This is the highest number of papers "h" published by researchers in a given nation that have been cited at least h times. The metric was designed specifically to capture both the quantity and importance of a country's scholarly output, and is available from SciMag. Data on the H index is cumulative for the 1996-2005 periods, so annual observations are impossible.

Figure 5 shows a clear positive correlation between more open copyright user rights and higher scores on the H-Index – indicating greater production of more heavily cited works.



To test these relationships while controlling for other factors, we regress these two citations metrics against our openness variable, GDP per capita, and population. Table 5 demonstrates the correlations between openness and both citations metrics remain highly statistically significant when we control for national wealth, population, and time.<sup>41</sup>

<sup>41</sup> In both regressions, the coefficient on openness is positive and statistically significant at the 99% level of confidence. The control variables are positive and significant, as expected, and the R2s of 0.73 and 0.80 indicate a good overall fit.

	(1)	(2)
VARIABLES	Citable	H-Index
	Documents	
Openness	1.248***	0.394***
	(0.121)	(0.0438)
GPD per capita	0.0369***	0.0219***
	(0.00304)	(0.000904)
Population	2.54e-09***	6.96e-10***
	(1.11e-10)	(2.63e-11)
Constant	6.541***	4.821***
	(0.162)	(0.0577)
Observations	396	396
R-squared	0.725	0.801
Time F.E.	Yes	Yes

## TABLE 5: Scholarly OutputDependent Variables: (1) Citable Documents, and (2) H-Index

Robust standard errors in parentheses

\*\*\* p<0.01, \*\* p<0.05, \* p<0.1

#### V. CONCLUSION

There is now a new open access resource for researchers seeking to test the impact of user rights on society – the User Rights Database. There have long been arguments and theories indicating that user rights need to be expanded to enable digital commerce, creativity, and culture. The database provides a tool for measuring whether more open user rights are more useful. Such openness may allow, for example, a teacher to use a new format (such as streaming) in the classroom, the researcher to use a new methodology (such as text mining) to improve our knowledge, and the entrepreneur to develop a new product (such as a personal media player) to serve a new market.

Our tests using the openness score from the Database provide empirical evidence that greater openness in copyright user rights is associated with positive outcomes in our sample of twenty-one countries. Firms in the software, computer systems design and contract research and development industries earned higher revenues when operating in countries with more open copyright limitations. Similarly, information sector firms overseas receiving investment from the U.S. private sector earned higher returns. On the other hand, publishers of books, music, and film did not suffer adverse consequences as these countries became more open. We also find that scholars in countries with more open user rights environments publish more papers, and publish more highly cited papers.

Although there is a general trend toward more open copyright user rights in our data, we also observe a large and growing gap between the openness of copyright limitations in middle- and high-income countries. This indicates a role for both domestic legislatures and the international architecture in promoting and protecting more open copyright user rights.

Our work has not proved that adopting more open user rights, such as the U.S. fair use clause, will lead directly to improvements in innovation and creativity. There are a huge number of economic, cultural, and social factors that contribute to the enabling environments for local innovation and creativity. We will never be able to control for all those factors, nor are the scope of user rights ever likely to be such a powerful policy tool to overcome massive barriers in other areas of law, policy, and society. But user rights are policy tools – ones that should be used consciously to promote the ends of copyright and of society.